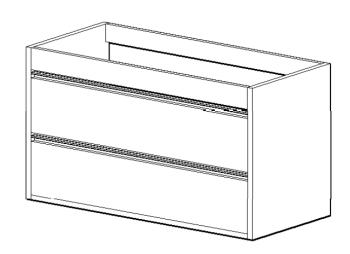
Information updated July 2020

Tel 0345 873 8840



KAI 1000mm TWO DRAWER FURNITURE



| TECHNICAL DATA | | S |
|-------------------|---|----|
| CODE No UNIT | KLX1000D | lı |
| Required Basins | KL1000SCW | |
| Required Worktop | KL1000TWG | |
| Recommended use: | Domestic, residential | |
| Dimension Unit | w 1003 x d 454x h 550mm | |
| Dimension basin | w 1010 x d 460 x h 20mm | _ |
| Dimension worktop | w 1010 x d 460 x h 19mm | |
| Installation: | Wall Hung | F |
| Materials: | Carcass and drawers front 18mm Melamine faced board | ٧ |
| | Drawer set 16mm Melmaine faced board | (|
| Specification: | Full extension soft close drawer - 25kg weight capacity | G |
| Weight: | 24.5 kg | |
| Fitting: | Wall hangers integrated into carcass | S |
| | Wall brackets supplied | |
| Required Fitting: | BSW0103WG Click Clack Basin waste with Ceramic Cover | |
| Advised Fitting: | Space saving 50mm seal trap BTR0510W | |
| Warranty | 10 years on furniture, lifetime on ceramic basin | |

| SPECIFICATION | |
|---------------------------|--|
| Installation Information: | The intended installation wall needs to be strong enough for the weight of the furniture and basin. Wall fixings for solid walls included. Integral anodised aluminium handle |
| | |

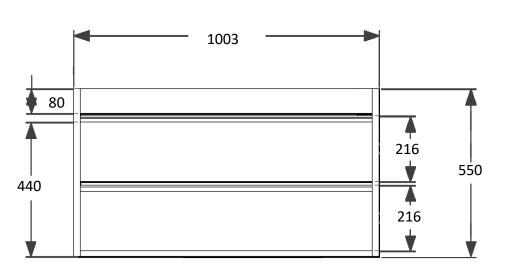
Furniture Colours:

White gloss lacquer KLX1000DWG
Grey Gloss Lacquer KLX1000DGG
Grey Oak Décor KLX1000DGO

Standards EN 312 and EN 14322.

1003

FRONT VIEW PLAN VIEW 369

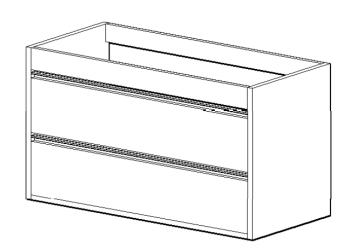


Information updated July 2020

Tel 0345 873 8840



KAI 1000mm TWO DRAWER FURNITURE



| TECHNICAL DATA | | SPECIFICATION | | |
|--|---|---------------------------|--|--|
| CODE No UNIT | KLX1000D | Installation Information: | The intended installation wall needs to be strong | |
| Required Basins KL1000SCW | | | enough for the weight of the furniture and basin. Wall fixings for solid walls included. | |
| Required Worktop KL1000TWG | | | | |
| Recommended use: Domestic, residential | | | Integral anodised aluminium handle | |
| Dimension Unit | w 1003 x d 454x h 550mm | | | |
| Dimension basin | w 1010 x d 460 x h 20mm | | | |
| Dimension worktop | w 1010 x d 460 x h 19mm | | | |
| Installation: | Wall Hung | Furniture Colours: | | |
| Materials: | Carcass and drawers front 18mm Melamine faced board | White gloss lacquer | KLX1000DWG | |
| | Drawer set 16mm Melmaine faced board | Grey Gloss Lacquer | KLX1000DGG | |
| Specification: | Full extension soft close drawer - 25kg weight capacity | Grey Oak Décor | KLX1000DGO | |
| Weight: | 24.5 kg | | | |
| Fitting: | Wall hangers integrated into carcass | Standards | EN 312 and EN 14322. | |
| | Wall brackets supplied | | | |
| Required Fitting: | BSW0103WG Click Clack Basin waste with Ceramic Cover | | | |
| Advised Fitting: | Space saving 50mm seal trap BTR0510W | | | |
| Warranty | 10 years on furniture, lifetime on ceramic basin | | | |

PLAN VIEW—top drawer

PLAN VIEW—lower drawer

